

U.S.A FOODSERVICE DIVISION

TRUE MANUFACTURING CO., INC.

2001 East Terra Lane • O'Fallon, Missouri 63366-4434 • (636)240-2400 Fax (636)272-2408 • Toll Free (800)325-6152 • Intl Fax# (001)636-272-7546 Parts Dept. (800)424-TRUE • Parts Dept. Fax# (636)272-9471 • www.truemfg.com Model:

TBR60-RISZ1-L-B-GG-1

True Bar Refrigerator:

Reach-In Single Zone Refrigerator

| Project Name | LOCATION | | | | |
|--------------|-----------------|------|--|--|--|
| Ітем # | Q _{TY} | AIA# | | | |
| Model # | | SIS# | | | |



FEATURES

- ▶ R290 Hydrocarbon refrigerant
- Temperatures of 33°F to 38°F (.5°C to 3.3°C)
- Exterior: Black powder coated cold rolled steel with stainless steel countertop
- Interior: Stainless steel
- RCU Technology
- ▶ White LED interior lighting
- NSF/ANSI standard 7 compliant for open food product
- UL Rated for outdoor use
- ▶ Three (3) interior access ports
- Field reversible doors
- Zero clearance (side and back)
- Front air intake / front air discharge
- ▶ Electronic temperature control with exterior digital display

ROUGH-IN DATA

 $Specifications \ subject \ to \ change \ without \ notice.$ Chart dimensions rounded up to the nearest $\frac{1}{2}$ " (millimeters rounded up to next whole number).

| | | | Capacity Cabinet Dimensions (inches) | | 115V/60/1 | | Cord Length‡ | Crated Weight | | | | |
|----------------------|-------|---------|--------------------------------------|-------------------|------------|------------|-----------------|------------------|-----------------|-------|--------------------------|----------------|
| Model | Doors | Shelves | 12 oz. Cans | 12 oz. Bottles | W | (mm) D† | Н | HP | Voltage Amps | NEMA | (total ft.) (total m) | (lbs.) (kg) |
| TBR60-RISZ1-L-B-GG-1 | 2 | 6 | 101 6-pks | 63 6-pks | 60 1524 | 24% 631 | 34¾ 881 | 1/4 | 3.2 | 5-15P | 10 3.04 | TBD TBD |

- \dagger Depth does not include 1½" (35 mm) for door handles. * Height does not include ¼" (7 mm) for leg levelers
- ‡ Cord length listed represents usable cord length.



Model:

TBR60-RISZ1-L-B-GG-1

True Bar Refrigerator:

Reach-In Single Zone Refrigerator

ADDITIONAL FEATURES

REFRIGERATION SYSTEM

- Factory engineered, self-contained, capillary tube system
- Environmentally friendly R290 hydrocarbon refrigerant
- Forced air refrigeration system which maintains 33°F to 38°F (.5°C to 3.3°C) product temperatures
- Exclusive RCU technology allows for the reversing of the condensor fan motor, helping to keep the condensing coil clean and reduce the negative effects of a

CABINET CONSTRUCTION

- Exterior: Black, powder coated cold-rolled steel with stainless steel countertop.
- Interior: Stainless steel floor and sides with ABS plastic ceiling
- Insulation: Entire cabinet is foamed-in-place using a high density, polyurethane insulation that has zero ozone depletion and zero global warming potential
- Base fitted with leg levelers

DOORS

- Low-E, double pane thermal insulated glass doors with black powder coated door frames
- Door locks standard
- Field Reversible Doors standard (reverse hinge kit included)

- Six (6) adjustable, gray PVC coated wire shelves. 21 11/16 "W x 18"D (551 mm x 458 mm). Four (4) chrome plated shelf clips included per shelf.
- Aluminum shelf support pilasters. Shelves are adjustable on ½" (13 mm)

MODEL FEATURES

- NSF/ANSI Standard 7 compliant for open food
- UL approved for outdoor use
- Electronic temp control with exterior digital display
- Three (3) access ports standard (see drawing for locations)

ELECTRICAL

• Unit completely pre-wired at factory and ready for final connection to a 115/60/1 phase, 15 amp dedicated outlet. Cord and plug set included.



OPTIONAL FEATURES/ACCESSORIES Upcharge and lead times may apply.

- ☐ TruLumina® 14-Color LED lighting
- ☐ Castors: % " (23 mm) rollers, 2" (51mm), 3" (77mm), 4" (102mm), 5" (127mm) castors
- ☐ 6" (153mm) legs
- ☐ 6" (153mm) seismic legs
- ☐ Alternative temperature zones available (contact factory)

[25]

DRAIN

ACCESS.

4 11/32

[110]

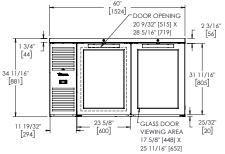
[476]

22 3/4

[578]

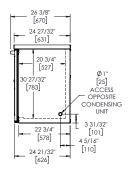
1209

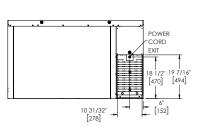
PLAN VIEW





FRONT VIEW





BACK VIEW

SIDE VIEW

TOP VIEW

PLAN VIEW NOTES

- Dimensions in brackets are in millimeters.
- Depth does not include 1 ½ " (35 mm) for door handles.
- Height does not include ¼ " (7 mm) for leg levelers



SPECIFICATIONS SUBJECT TO CHANGE WITHOUT NOTICE METRIC DIMENSIONS ROUNDED UP TO THE NEAREST WHOLE MILLIMETER

TRUE MANUFACTURING CO., INC.